

QUANTOM TX



Rapid Single Bacterial Cell Quantification

The QUANTOM Tx™ Microbial Cell Counter can automatically identify and count individual bacterial cells in minutes.

Bacteria are an incredibly diverse group of organisms that come in a variety of shapes, sizes, and arrangements, making quantification a challenging feat. The ubiquitous colony counting method is a time-consuming, unreliable estimation at best and even expensive flow and laser scanning cytometers register each particle, single or clustered, as a single event. The QUANTOM Tx™ counts fluorescence-stained microbial cells through automated fluorescence imaging and analysis to produce accurate and objective bacterial cell counts.

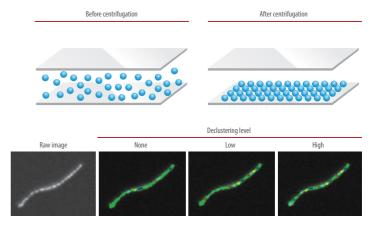
QUANTOM™ Innovations for Increased Counting Accuracy

Uniform distribution and immobilization

The QUANTOM $^{\text{TM}}$ Cell Loading Buffer I immobilizes cells within the medium and the QUANTOM $^{\text{TM}}$ Centrifuge evenly distributes the cells along a single plane for accurate detection.


Bacteria-specific declustering algorithm

The QUANTOM Tx^{TM} has a novel detection and declustering algorithm that can accurately count individual bacterial cells in the tightest clusters or the longest chains.



Counting with the QUANTOM Tx™

- **1.** Mix cells with stain and loading buffer. Load into a counting slide.
- 2. Spin the slide in the QUANTOM™ Centrifuge.
- 3. Put the slide in the QUANTOM Tx™. Press Count.
- 4. Review data.











QUANTOM Tx™ Microbial Cell Counter Instrument type Benchtop bacterial cell counter Touchscreen 10" capacitive touchscreen, 1280 x 800 pixels **Physical Characteristics** Dimensions $43.3 \times 31.0 \times 22.5$ cm (17.0 x 12.2 x 8.8 in) Weight 10.8 kg (23.9 lb) Cell detection method Automated fluorescence microscopy Processing time ~ 30 seconds (to capture and analyze 10 images) Sample concentration range **Technical Specifications** 2×10^5 to 1×10^9 cells/mL (optimal: 1×10^6 to 5×10^8 cells/mL) Cell size range 0.3-50 μm Sample volume Loading volume: 5-6 µL, measuring volume: 0.09 µL (10 images)

| | Cat # | Product | Quantity |
|-------------------|--------|--|-------------|
| Instruments | Q10001 | QUANTOM Tx™ Microbial Cell Counter | 1 |
| | Q10002 | QUANTOM™ Centrifuge | 1 |
| Slides & Reagents | Q12001 | QUANTOM™ M50 Cell Counting Slides, 50 Slides | 1 box |
| | Q12002 | QUANTOM™ M50 Cell Counting Slides, 500 Slides | 10 boxes |
| | Q13501 | QUANTOM™Total Cell Staining Kit | 1 kit |
| | | Q13101 QUANTOM™Total Cell Staining Dye | |
| | | Q13002 QUANTOM™Total Cell Staining Enhancer | |
| | | Q13001 QUANTOM™ Cell Loading Buffer I | |
| | Q13502 | QUANTOM™ Vable Cell Staining Kit | 1 kit |
| | | Q13201 QUANTOM™ Vable Cell Staining Dye | |
| | | Q13003 Dimethyl Sulfoxide | |
| | | Q13004 QUANTOM™ Vable Cell Dilution Buffer I | |
| | | Q13001 QUANTOM™ Cell Loading Buffer I | |
| | Q13102 | QUANTOM™ Calibration Beads | 1 x 0.5 mL |
| Accessories | P10001 | LUNA™ Printer I | 1 |
| | P12001 | LUNA™ Printer I Paper (Thermal, 275 prints/roll, 6rolls) | 3 x 2 rolls |

QUANTOM Tx™ Centrifuge

| Physical Characteristics | Instrument type Benchtop centrifuge Dimensions 21 x 21 x 22 cm (8.3 x 8.3 x 8.7 in) Weight 5.64 kg (12.4 lb) |
|--------------------------|--|
| Technical Specifications | Maximum capacity Up to 8 QUANTOM™ M50 Cell Counting Slides Maximum RPM 4,000 Safety features Safety lid lock, lid drop protection, automatic door release Electrical requirements 110 V AC, 60 Hz, 1 A or 220-240 V, 50/60 Hz, 0.5 A |

QUANTOM Tx™ M50 Cell Counting Slides

| Poly(methyl methacrylate) (PMMA) Dimensions 25 x 75 x 1.65 mm Chamber volume 5-6 µL | Physical Characteristics | Dimensions 25 x 75 x 1.65 mm Chamber volume |
|---|--------------------------|---|
|---|--------------------------|---|

TESTIMONIALS



The QUANTOM Tx^{TM} is extremely user-friendly with a beautiful, intuitive interface.

The entire process from start to finish is very quick, so we were able to gather a lot of data in a short amount of time. We mastered the staining protocol very quickly, and even the more inexperienced members of our research group were able to use the machine properly with ease. We were blown away by the quality of the images we received, even in mixed cultures of bacteria gathered from various biological samples!

Laila Phillips

Sinai Hospital Division of Gastroenterology

Great results. I am very happy with the instrument.

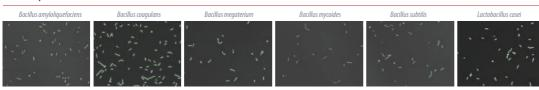
The instrument is very easy to use. The sample prep is quick and the the replicates are pretty tight. I used it for counting very small cells, as well as bacteria that grow in chains or clusters and the software does a great job analyzing the image. I compared the results to other methods and the results are spot on. Overall, I am very happy with the purchase.

Violetta Medik


Evelo Biosciences

Bacteria Validated on the QUANTOM Tx™

Gram positive



Gram negative



This is a partial list of bacteria tested on the QUANTOM Tx^{TM} .

HEADQUARTERS

FL 3

28 Simindaero 327beon-gil, Dongan-guAnyang-si, Gyeonggi-do 14055 South Korea

Tel : +82 (31) 478 4185 Fax : +82 (31) 360 4277 E mail : info@logosbio.com

USA

7700 Little River Turnpike Ste 207 Annandale, VA 22003 USA

Tel : +1 (703) 622-4660 +1 (703) 942-8867 Fax : +1 (571) 266-3925 E mail : info-usa@logosbio.com

EUROPE

1 allée Lavoisier 59650 Villeneuve d'Ascq France

Tel : +33 (0)3 74 09 44 35 Fax : +33 (0)3 59 35 01 98 E mail : info-france@logosbio.com